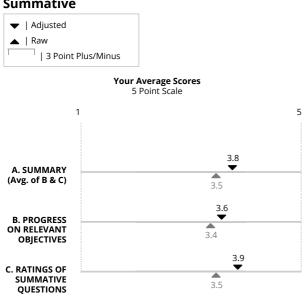
- Campus Labs

ECON 200 (3): The Economic Way of Thinking

Fall Semester 2019 | Yixiao Jiang | Course CIP Code: 45.0601

Summative

(Avg. of D & E)



Your Overall Mean Ratings 5 Point Scale

Ratings of Summative Questions	Raw	Adj.
D. Excellent Teacher	4.2	4.7
E. Excellent Course	2.8	3.1

Your Overall Converted Ratings

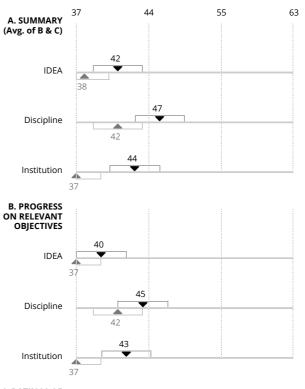
Ratings of Summative Questions	Raw	Adj.
D. Excellent Teacher		
IDEA	49	56
Discipline	52	58
Institution	48	56
E. Excellent Course		
IDEA	26	32
Discipline	32	38
Institution	25	34

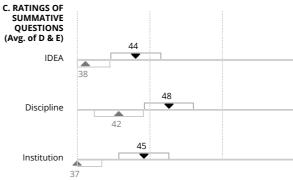
17 | Students Enrolled 9 | Students Responded 52.94% | Response Rate

Converted Average Buckets Based on a Bell Curve

Much Lower	Lower	Similar	Higher	Much Higher
(Lowest 10%)	(Next 20%)	<i>(Middle 40%)</i>	(<i>Next 20%)</i>	(Highest 10%)
37 or Lower	38 - 44	45 - 55	56 - 62	63 or Higher

Your Converted Average





- Campus Labs

						Your Converted Average					
	age (5 Point		% of Stu- dents Rating		IDEA		Discipline		Institu	ution	
Student Ratings of Learning on Relevant Objectives	Importance Rating	Raw	Adj.	1 or 2	4 or 5	Raw	Adj.	Raw	Adj.	Raw	Adj.
Gaining a basic understanding of the subject (e.g., factual knowledge, methods, principles, generalizations, theories)	I	3.6	3.7	11	56	38	42	43	46	37	43
Developing knowledge and understanding of diverse perspectives, global aware- ness, or other cultures	Μ	3.4	3.8	11	44	41	47	46	50	42	48
Learning to <i>apply</i> course material (to improve thinking, problem solving, and decisions)	I	3.6	3.9	11	67	39	45	44	49	41	48
Developing specific skills, competencies, and points of view needed by profession- als in the field most closely related to this course	Μ	3.6	3.9	11	56	39	46	46	50	40	48
Acquiring skills in working with others as a member of a team	М	2.8	2.9	44	33	33	34	41	43	34	39
Developing creative capacities (inventing; designing; writing; performing in art, mu- sic, drama, etc.)	Μ	2.6	2.8	56	33	33	37	42	45	33	39
Gaining a broader understanding and appreciation of intellectual/cultural activity (music, science, literature, etc.)	Μ	3	3.1	44	44	37	39	45	48	37	41
Developing skill in expressing myself orally or in writing	М	2.6	2.7	56	33	28	30	38	40	28	33
Learning how to find, evaluate, and use resources to explore a topic in depth	М	3.1	3.2	22	33	35	36	41	43	38	43
Developing ethical reasoning and/or ethical decision making	М	3	3.2	44	44	36	38	42	45	41	46
Learning to analyze and critically evaluate ideas, arguments, and points of view	I	3.1	3.1	22	44	34	34	40	41	34	37
Learning to apply knowledge and skills to benefit others or serve the public good	М	3.3	3.7	11	44	39	45	45	51	44	53
Learning appropriate methods for collecting, analyzing, and interpreting numerical information	Μ	3.4	3.4	11	56	43	43	44	44	45	46

		Your	verage	
Course Description	Your Average	IDEA	Discipline	Institution
Amount of coursework	3.3	50	51	52
Difficulty of subject matter	4.3	68	62	69

		Your Converted Average					
Student Description	Your Average	IDEA	Discipline	Institution			
As a rule, I put forth more effort than other students on aca- demic work.	4.3	66	63	64			
I really wanted to take this course regardless of who taught it.	3.2	39	43	41			
When this course began I be- lieved I could master its content.	3.4	37	43	40			
My background prepared me well for this course's requirements.	2.7	27	35	28			

Formative

Teaching Essentials	Your Average	Students Rating	Suggested Action
Demonstrated the importance and significance of the subject matter	4.6	0% (1 or 2)	You employed the method more frequently than those teaching
		89% (4 or 5)	classes of similar size and level of student motivation.
Made it clear how each topic fit into the course	4.2	11% (1 or 2)	You employed the method with frequency typical of those teaching
		78% (4 or 5)	classes of similar size and level of student motivation.
Explained course material clearly and concisely	4	11% (1 or 2)	You employed the method with frequency typical of those teaching
		78% (4 or 5)	classes of similar size and level of student motivation.
Introduced stimulating ideas about the subject	4	11% (1 or 2)	You employed the method more frequently than those teaching
		89% (4 or 5)	classes of similar size and level of student motivation.
Inspired students to set and achieve goals which really challenged	3.6	11% (1 or 2)	You employed the method less frequently than those teaching classes
them		56% (4 or 5)	of similar size and level of student motivation.

7/25/2021

- Campus Labs

Reflective and Integrative Learning	Your Average	Students Rating	Suggested Action
Helped students to interpret subject matter from diverse perspectives	3.9	22% (1 or 2)	You employed the method with frequency typical of those teaching
(e.g., different cultures, religions, genders, political views)		67% (4 or 5)	classes of similar size and level of student motivation.
Encouraged students to reflect on and evaluate what they have	4.3	11% (1 or 2)	You employed the method more frequently than those teaching
learned		89% (4 or 5)	classes of similar size and level of student motivation.
Stimulated students to intellectual effort beyond that required by	4	11% (1 or 2)	You employed the method with frequency typical of those teaching
most courses		78% (4 or 5)	classes of similar size and level of student motivation.
Related course material to real life situations	4.4	11% (1 or 2)	You employed the method more frequently than those teaching
		89% (4 or 5)	classes of similar size and level of student motivation.
Created opportunities for students to apply course content outside	3.9	11% (1 or 2)	You employed the method with frequency typical of those teaching
the classroom		67% (4 or 5)	classes of similar size and level of student motivation.
Collaborative Learning	Your Average	Students Rating	Suggested Action

		Average		
Active Learning		Your Average	Students Rating	Suggested Action
Gave projects, tests,	or assignments that required original or creative	3.2	22% (1 or 2)	You employed the method less frequently than those teaching classes
thinking			33% (4 or 5)	of similar size and level of student motivation.

Quantitative

Hardly Ever	Occasion- ally	Sometimes	Frequently	Almost Always	N	DNA	<u>SD</u>	М
0% (0)	11.11% (1)	0% (0)	33.33% (3)	55.56% (5)	9	0	0.94	4.33
0% (0)	22.22% (2)	11.11% (1)	22.22% (2)	44.44% (4)	9	0	1.2	3.89
11.11% (1)	0% (0)	0% (0)	22.22% (2)	66.67% (6)	9	0	1.25	4.33
0% (0)	0% (0)	11.11% (1)	22.22% (2)	66.67% (6)	9	0	0.68	4.56
33.33% (3)	11.11% (1)	33.33% (3)	0% (0)	22.22% (2)	9	0	1.49	2.67
0% (0)	11.11% (1)	11.11% (1)	22.22% (2)	55.56% (5)	9	0	1.03	4.22
0% (0)	33.33% (3)	11.11% (1)	44.44% (4)	11.11% (1)	9	0	1.05	3.33
11.11% (1)	0% (0)	11.11% (1)	33.33% (3)	44.44% (4)	9	0	1.25	4
11.11% (1)	22.22% (2)	11.11% (1)	22.22% (2)	33.33% (3)	9	0	1.42	3.44
11.11% (1)	0% (0)	11.11% (1)	33.33% (3)	44.44% (4)	9	0	1.25	4
Hardly Ever	Occasion- ally	Sometimes	Frequently	Almost Always	N	DNA	<u>SD</u>	M
0% (0)	11.11% (1)	0% (0)	22.22% (2)	66.67% (6)	9	0	0.96	4.44
11.11% (1)								
	0% (0)	22.22% (2)	22.22% (2)	44.44% (4)	9	0	1.29	3.89
11.11% (1)	0% (0) 0% (0)	22.22% (2) 0% (0)	22.22% (2) 55.56% (5)	44.44% (4) 33.33% (3)	9	0	1.29 1.15	
11.11% (1)	0% (0)	0% (0)	55.56% (5)	33.33% (3)	9	0	1.15	4 2.78
11.11% (1) 22.22% (2)	0% (0) 22.22% (2)	0% (0) 22.22% (2) 33.33% (3)	55.56% (5) 22.22% (2)	33.33% (3) 11.11% (1)	9 9	0	1.15 1.31	4 2.78 3.56
11.11% (1) 22.22% (2) 11.11% (1)	0% (0) 22.22% (2) 0% (0)	0% (0) 22.22% (2) 33.33% (3)	55.56% (5) 22.22% (2) 33.33% (3)	33.33% (3) 11.11% (1) 22.22% (2)	9 9 9	0 0 0	1.15 1.31 1.17	4 2.78 3.56
11.11% (1) 22.22% (2) 11.11% (1) 22.22% (2)	0% (0) 22.22% (2) 0% (0) 11.11% (1)	0% (0) 22.22% (2) 33.33% (3) 33.33% (3)	55.56% (5) 22.22% (2) 33.33% (3) 22.22% (2)	33.33% (3) 11.11% (1) 22.22% (2) 11.11% (1)	9 9 9 9	0 0 0	1.15 1.31 1.17 1.29	4 2.78 3.56 2.89 3.89
	Ever 0% (0) 0% (0) 11.11% (1) 0% (0) 33.33% (3) 0% (0) 11.11% (1) 0% (0) 11.11% (1) 11.11% (1) 11.11% (1) 11.11% (1) 0% (0) 0% (0)	Ever ally 0% (0) 11.11% (1) 0% (0) 22.22% (2) 11.11% (1) 0% (0) 11.11% (1) 0% (0) 0% (0) 11.11% (1) 0% (0) 11.11% (1) 0% (0) 33.33% (3) 11.11% (1) 0% (0) 11.11% (1) 0% (0) 11.11% (1) 0% (0) 11.11% (1) 0% (0) 11.11% (1) 0% (0)	Ever ally 0% (0) 11.11% (1) 0% (0) 0% (0) 22.22% (2) 11.11% (1) 0% (0) 22.22% (2) 11.11% (1) 11.11% (1) 0% (0) 0% (0) 11.11% (1) 0% (0) 11.11% (1) 0% (0) 11.11% (1) 33.33% (3) 0% (0) 11.11% (1) 11.11% (1) 0% (0) 11.11% (1) 11.11% (1) 11.11% (1) 0% (0) 11.11% (1) 11.11% (1) 0% (0) 11.11% (1) 11.11% (1) 0% (0) 11.11% (1) Hardly 0% (0) 11.11% (1)	Ever ally 0% (0) 11.11% (1) 0% (0) 3.3.33% (3) 0% (0) 22.22% (2) 1.11% (1) 22.22% (2) 11.11% (1) 0% (0) 12.22% (2) 11.11% (1) 0% (0) 11.11% (1) 22.22% (2) 0% (0) 0% (0) 11.11% (1) 22.22% (2) 13.33% (3) 11.11% (1) 3.33% (3) 0% (0) 0% (0) 11.11% (1) 11.11% (1) 22.22% (2) 11.11% (1) 0% (0) 11.11% (1) 3.33% (3) 11.11% (1) 0% (0) 11.11% (1) 3.33% (3) 11.11% (1) 0% (0) 11.11% (1) 3.33% (3) 11.11% (1) 0% (0) 11.11% (1) 3.33% (3) 11.11% (1) 0% (0) 11.11% (1) 3.33% (3) Hardly 0% (0) 11.11% (1) 3.33% (3)	EverallyImage0%(0)11.11%(1)0%(0)33.33%(3)55.56%(5)0%(0)22.22%(2)11.11%(1)22.22%(2)44.44%(4)11.11%(1)0%(0)0%(0)22.22%(2)66.67%(6)0%(0)10.11%(1)22.22%(2)66.67%(6)0%(0)11.11%(1)33.33%(3)0%(0)22.22%(2)0%(0)11.11%(1)33.33%(3)22.22%(2)0%(0)11.11%(1)22.22%(2)55.56%(5)0%(0)11.11%(1)22.22%(2)55.56%(5)0%(0)11.11%(1)21.22%(2)55.56%(5)11.11%(1)0%(0)11.11%(1)21.22%(2)55.56%(5)11.11%(1)23.33%(3)44.44%(4)11.11%(1)11.11%(1)22.22%(2)11.11%(1)22.22%(2)33.33%(3)11.11%(1)22.22%(2)33.33%(3)44.44%(4)11.11%(1)0%(0)11.11%(1)22.22%(2)33.33%(3)11.11%(1)22.22%(2)33.33%(3)33.33%(3)11.11%(1)22.22%(2)33.33%(3)33.33%(3)11.11%(1)22.22%(2)33.33%(3)33.33%(3)11.11%(1)24.42%(4)33.33%(3)34.44%(4)11.11%(1)0%(0)11.11%(1)33.33%(3)44.44%(4)11.11%(1)0%(0)11.11%(1)33.33%(3)44.44%(4)11.11%(1)0%(0)11.11%(1)33.33%(3)44.44%(4)11.11%(1)0%(0)11.11%(1)33.33%(3)44.44%(4)11.11%(1)0%(0)11.11%(1)33.33%(3)44.44	Ever ally I Always m 0% (0) 11.11% (1) 0% (0) 33.33% (3) 55.56% (5) 9 0% (0) 22.22% (2) 11.11% (1) 22.22% (2) 44.44% (4) 9 11.11% (1) 0% (0) 22.22% (2) 66.67% (6) 9 0% (0) 0% (0) 22.22% (2) 66.67% (6) 9 33.33% (3) 11.11% (1) 22.22% (2) 66.67% (6) 9 0% (0) 11.11% (1) 22.22% (2) 66.67% (6) 9 0% (0) 11.11% (1) 22.22% (2) 66.67% (6) 9 0% (0) 11.11% (1) 22.22% (2) 55.56% (5) 9 0% (0) 11.11% (1) 22.22% (2) 55.56% (5) 9 0% (0) 11.11% (1) 23.33% (3) 44.44% (4) 9 11.11% (1) 0% (0) 11.11% (1) 33.33% (3) 44.44% (4) 9 11.11% (1) 23.22% (2) 31.33% (3) 44.44% (4) 9 9 11.11% (1) 23.22% (2) 31.33% (3) 44.44% (4) 9 9 11.11% (1)	Ever ally Always mmm mmm 0% (0) 11.11%(1) 0% (0) 33.33% (3) 55.56% (5) 9 0 0% (0) 22.22% (2) 11.11% (1) 22.22% (2) 44.44% (4) 9 0 11.11% (1) 0% (0) 22.22% (2) 44.44% (4) 9 0 0% (0) 0% (0) 22.22% (2) 66.67% (6) 9 0 0% (0) 11.11% (1) 22.22% (2) 66.67% (6) 9 0 0% (0) 11.11% (1) 22.22% (2) 66.67% (6) 9 0 0% (0) 11.11% (1) 22.22% (2) 66.67% (6) 9 0 0% (0) 11.11% (1) 22.22% (2) 55.56% (5) 9 0 0% (0) 11.11% (1) 22.22% (2) 55.56% (5) 9 0 11.11% (1) 0% (0) 11.11% (1) 33.33% (3) 44.44% (4) 1 11.11% (1) 22.22% (2) 33.33% (3) 44.44% (4) 9 0 11.11% (1)	Ever ally Always mm mm <thmm< th=""> mm mm</thmm<>

7/25/2021

- Campus Labs

				e amp					
Describe your progress on:	No Appar- ent Progress	Slight Progress	Moderate Progress	Substan- tial Progress	Excep- tional Progress	N	DNA	<u>SD</u>	М
Gaining a basic understanding of the subject (e.g., factual knowledge, meth- ods, principles, generalizations, theories)	11.11% (1)	0% (0)	33.33% (3)	33.33% (3)	22.22% (2)	9	0	1.17	3.56
Developing knowledge and understand- ing of diverse perspectives, global awareness, or other cultures	0% (0)	11.11% (1)	44.44% (4)	33.33% (3)	11.11% (1)	9	0	0.83	3.44
Learning to <i>apply</i> course material (to im- prove thinking, problem solving, and decisions)	11.11% (1)	0% (0)	22.22% (2)	55.56% (5)	11.11% (1)	9	0	1.07	3.56
Developing specific skills, competencies, and points of view needed by profes- sionals in the field most closely related to this course	11.11% (1)	0% (0)	33.33% (3)	33.33% (3)	22.22% (2)	9	0	1.17	3.56
Acquiring skills in working with others as a member of a team	22.22% (2)	22.22% (2)	22.22% (2)	22.22% (2)	11.11% (1)	9	0	1.31	2.78
Developing creative capacities (invent- ing; designing; writing; performing in art, music, drama, etc.)	33.33% (3)	22.22% (2)	11.11% (1)	22.22% (2)	11.11% (1)	9	0	1.42	2.56
Gaining a broader understanding and appreciation of intellectual/cultural activity (music, science, literature, etc.)	11.11% (1)	33.33% (3)	11.11% (1)	33.33% (3)	11.11% (1)	9	0	1.25	3
Developing skill in expressing myself or- ally or in writing	33.33% (3)	22.22% (2)	11.11% (1)	22.22% (2)	11.11% (1)	9	0	1.42	2.56
Learning how to find, evaluate, and use resources to explore a topic in depth	22.22% (2)	0% (0)	44.44% (4)	11.11% (1)	22.22% (2)	9	0	1.37	3.11
Developing ethical reasoning and/or eth- ical decision making	11.11% (1)	33.33% (3)	11.11% (1)	33.33% (3)	11.11% (1)	9	0	1.25	3
Learning to <i>analyze</i> and <i>critically evaluate</i> ideas, arguments, and points of view	22.22% (2)	0% (0)	33.33% (3)	33.33% (3)	11.11% (1)	9	0	1.29	3.11
Learning to apply knowledge and skills to benefit others or serve the public good	11.11% (1)	0% (0)	44.44% (4)	33.33% (3)	11.11% (1)	9	0	1.05	3.33
Learning appropriate methods for col- lecting, analyzing, and interpreting nu- merical information	11.11% (1)	0% (0)	33.33% (3)	44.44% (4)	11.11% (1)	9	0	1.07	3.44
The Course: On the next two items, compare this course with others you have taken at this institution.	Much Less than Most Courses	Less than Most Courses	About Average	More than Most Courses	Much More than Most Courses	N	DNA	<u>SD</u>	M
Amount of coursework	0% (0)	0% (0)	77.78% (7)	11.11% (1)	11.11% (1)	9	0	0.67	3.33
Difficulty of subject matter	0% (0)	0% (0)	11.11% (1)	44.44% (4)	44.44% (4)	9	0	0.67	4.33
For the following items, choose the option that best corresponds to your judgment.	Definitely False	More False than True	ln Between	More True than False	Definitely True	N	DNA	<u>SD</u>	M
As a rule, I put forth more effort than other students on academic work.	0% (0)	0% (0)	22.22% (2)	22.22% (2)	55.56% (5)	9	0	0.82	4.33
l really wanted to take this course re- gardless of who taught it.	22.22% (2)	11.11% (1)	22.22% (2)	11.11% (1)	33.33% (3)	9	0	1.55	3.22
When this course began I believed I could master its content.	11.11% (1)	0% (0)	44.44% (4)	22.22% (2)	22.22% (2)	9	0	1.17	3.44
My background prepared me well for this course's requirements.	11.11% (1)	44.44% (4)	22.22% (2)	11.11% (1)	11.11% (1)	9	0	1.15	2.67
Overall, I rate this instructor an excel- lent teacher.	0% (0)	11.11% (1)	11.11% (1)	22.22% (2)	55.56% (5)	9	0	1.03	4.22

Qualitative

• I thought he did well. He knows what he's teaching, he just has trouble teaching it. He knows and understands it, he just can't translate that into teaching. He's a very nice professor though and you can tell he wants to help us.

I like him!

• thank you so much for being my first econ teacher!